FlexStyleTM Battery Zigbee Open roll shade powered by rechargeable, internal lithium-ion battery



FLEXSTYLE BAZ

-.

Please check all appropriate selections and atta	h room schedule wit	h verif	ied dir	mens	ions.				ļ	SRACK.
Fabric Series:						SR	to.			BRACKE COVER
Color Name / Number:						ę	ALC:	33		$\left(\right)$
Openness Factor:						TENNA	10	K		Y
Please see Draper® Fabric Options for fabric colors and speci	ations.				An				B	MOTOR Racket
Select Motor and Idler Bracket Finish							3			TUKE
Plated Bracket Colors										
Brushed Nickel Brushed Gold				C						
□ Antique Bronze □ Chrome		/	-	5						
Matte Painted Bracket Colors			~							
□ Black □ White □ Grey □ Taupe	Ac.	LE						-1		
(to be painted by others)		/)		
Please Note: If Painted Bracket and Exposed Hem Bar are selected, Hem Bar finish is automatically matched to bracket color.	Alumir Alumir				ame	d Hei	11			
Select Hem Bar/Slat Style			- H	eat-S	Bar					
GRAD			t & 11							
Open Pocket (1" Elliptical) Closed Pocket (1" Elliptical)										
Exposed Hem Bar	umir	lu.								
Small Flat Exposed Hem Bar	Alle									
Large Flat Exposed Hem Bar Round Exposed Hem Bar										
Select Exposed Hem Bar color (For Plated Hardware ONLY) SMOOTH COLORS: Matt Black Matt White Matt Grey Matt Taupe Matt Warm White Grey Primer (to be painted by others)		Availal	alo Siz	001						
Clear Anodized (not painted)							0		a.	
TEXTURED COLORS:		WIDTH	: 2'	3'	4'	5'	6'	7'	8'	
Black White Ivory Bronze			- B'							
Select Motor and Controls			, h							
Select Motor Location (front view)			5'							
Right (standard) Left		GHT								
		HE 7								
Select Motor Type		-	3'							
External Battery wand)'							
Rechargeable Lithium Ion Motor		10								
Select Control Options		* Size	es requirir		brackets	/bracket	s will va	ry		
For specific control option, indicate Draper Part Number(s) in the space	provided.	acc	ording to	fabric.						
Handheld Remote:										
□ Wireless Wall Switch:										
Accessories (consult DraperInc.com):										
	PROJ									

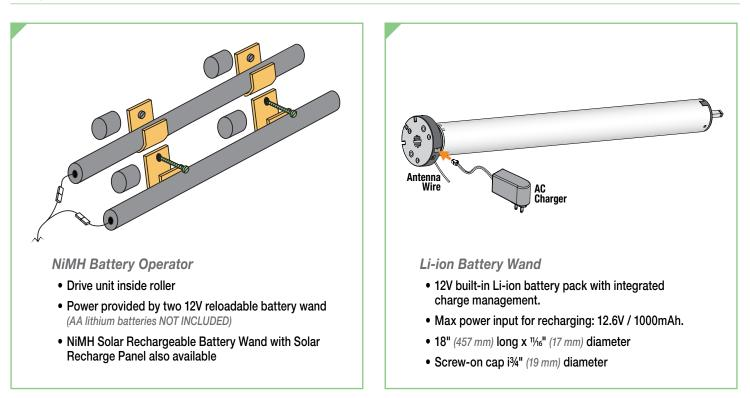


Draper, Inc. | 411 S. Pearl St. Spiceland, IN 47385 draperinc.com | 765.987.7999 | 800.238.7999 © 2024 All Rights Reserved | FORM: FlexStyle_BAZ_Sub24-R

PROJECT:	
ARCHITECT:	
CONTRACTOR:	
SUPPLIER:	
DATE:	_ REVISED:

FlexStyle[™] Battery Zigbee

Components



Specifications

- FLEXSTYLE MOTORIZED SHADING SYSTEM: Electrically operated, motorized, vertical roll-up, fabric shading system. Assembly includes motor operator, controls, mounting hardware, and other components necessary for complete installation. Motorized FlexStyle[™] as manufactured by Draper[®], Inc.
- **ELECTRIC OPERATOR:** Tubular motor concealed inside shade roller tube. **LOCATION:** Right hand: standard; Left hand: as scheduled.
- BATTERY OPERATOR: Drive unit inside roller, instantly reversible, lifetime lubricated. Right-hand motor location standard. Left-hand motor location also available with brackets. Limit switches adjustable using wall switch or remote control. Operates on power provided by two 12V battery wands. Reloadable battery wand (AA lithium batteries NOT INCLUDED) and NiMH Solar Rechargeable Battery Wand with Solar Recharge Panel also available (for limitations see documentation at www. draperinc.com/go/BatteryPoweredShade. htm).
- FABRIC CONNECTION TO ROLLER TUBE: Fabric panel is attached with double-sided adhesive (*LSE*) to the roller tube at the top, and to the hem bar at the bottom.

MOUNTING BRACKETS

BRACKETS: Made of .080 die cast aluminum. Can be wall or ceiling mounted. No exposed fasteners.

FINISHES AVAILABLE:

Black, Bronze Plated, Brushed Gold Plated, Brushed Nickel Plated, Chrome Plated, Grey, Taupe, White, Warm White, Grey Primer.

ROLLER: Fabricated from extruded aluminum or steel. Wall thickness and material selected by manufacturer to accommodate shade size. Provide with roller spring loaded sliding idler assembly of molded nylon. Spring Loaded nylon pin set into ball bearing of idler bracket to allow easy installation and removal of roller. Fabric connected to the roller tube with LSE (*low surface energy*) double sided adhesive specifically developed to attach coated textiles to metal. Adhesive attachment to eliminate horizontal impressions in fabric.

HEM BAR:

- $\label{eq:closed} \begin{array}{l} \textbf{CLOSED POCKET ELLIPTICAL SLAT: 1 inch (25mm) aluminum elliptical slat inside of a 1% inch (41mm) pocket with heat sealed ends. \end{array}$
- OPEN POCKET ELLIPTICAL SLAT: 1 inch (25mm) aluminum elliptical slat with plastic ends inside of a 1 % inch (41mm) pocket.
- FLAT EXPOSED HEM BAR: Small: % inch x % inch (22mm x 8mm) aluminum rectangular hem bar with plastic end caps.
- LARGE EXPOSED HEM BAR: 1 ½ inch x 1/2 inch (38mm x 8mm) aluminum rectangular hem bar with plastic end caps.
- ROUND EXPOSED HEM BAR: Small % inch (16mm) and Large 13/6 inch (21mm) aluminum with plastic end caps.

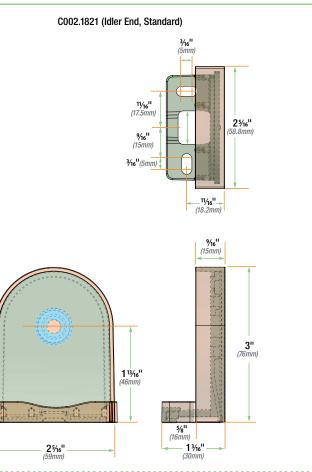
NO SLAT.

DOWNLOADABLE 3-PART SPECIFICATIONS: www.draperinc.com

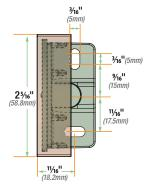
Please note: Dimensions of rollers, operators, and hardware at manufacturer's discretion.

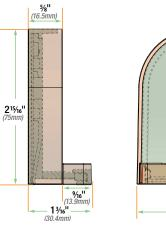
FlexStyle[™] Battery Zigbee

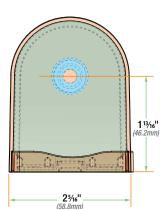
Bracket Dimensions

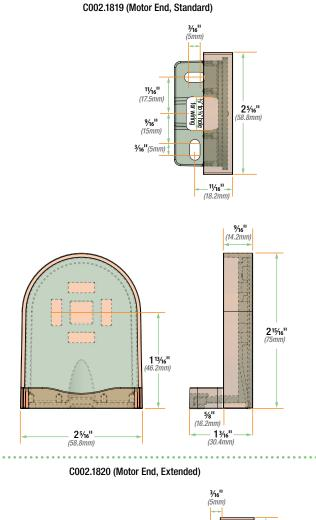


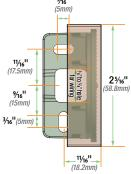
C002.1822 (Idler End, Extended)

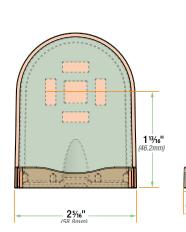


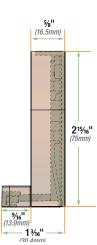












Shade Dimensions

≻	 ✓ ³/₄" (19mm) 	¹³ ∕16" (21mm) → ←
	Cloth Width = Overall Shade Width	0.erall Height
	 Overall Shade Width (Outside of Bracket to Outside of 	Bracket)

